

Photo 1 – natural pond at the fish farm



Photo 3 – concrete tank for breeding



Photo 2 – natural pond at the fish farm




Photo 3 – outlet from the fish farm



Photo 4 – electric fence at the outlet from the fish farm



Photo 5 – cleaning grid at the inlet to the first concrete



Photo 6 – passage between first and second concrete tank




Photo 7 – artificial dam – lower barrier of the proposed compartment




Photo 8 – inlet of water to the fish farm



Photo 9 – inlet of water to the fish farm



Photo 10 – valve and inlet of water to the fish farm